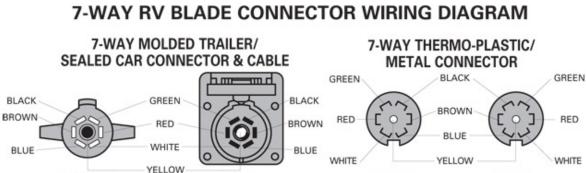


Do you need to know how Mirage trailers are wired? Below you will find trailer wiring diagrams for 7 and 4 way plugs along with the breakaway box.

7 Way Plug

TRAILER END

As viewed from front face of 7-way connector with molded on cable.



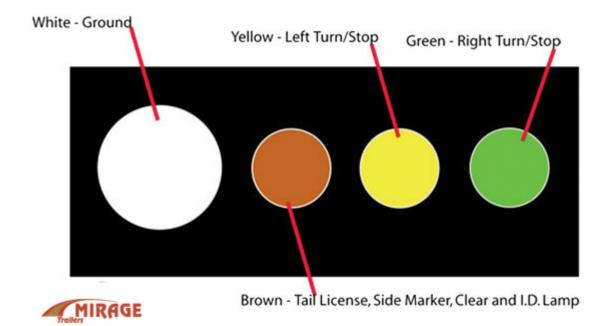
TRAILER END CAR END As viewed from front face of 7-way connector with sealed cable. As viewed from core As viewed from core back side where wires are back side where wires are attached with screws. attached with screws.

## WIRING 7 - W A Y INDEX


CAR END

Wire Color & Gauge	Molded Trailer/Sealed Car Connector Terminal	Thermo-Plastic/Metal Connector Terminal
White / 10 gauge	Common Ground	#1 Common Ground
Blue / 12 gauge	Electric Brake	#2 Electric Brake
Green / 14 gauge	Tail & License	#3 Tail & License
Black / 10 gauge	Battery Charge	#4 Battery Charge
Red / 14 gauge	Left Stop & Turn	#5 Left Stop & Turn
Brown / 14 gauge	Right Stop & Turn	#6 Right Stop & Turn
Yellow / 14 gauge	Center Auxiliary	#7 Center Auxiliary

4 Way Plug



**Junction Box** 



Breakaway Box

## Breakaway Box Wiring

